
# OLD MODERN HANDICRAFTS





### Rout us

Here at Old Modern Handicrafts, every ship has a story. From bow to stern, starboard to port side, every vessel carries its own exquisite history. Through our fine handcraftsmanship, we tell that story the way it deserves to be told – with heart and soul.

Old Modern Handicrafts uses traditional methods of building ship models, while integrating modern innovations. Our master craftsmen in Vietnam construct each ship entirely by hand using the traditional plank-on-bulkhead method. They then harness high-tech tools like laser machines to create fine, accurate details. Each ship is scaled down in precise proportions from the original model for authenticity. It is a masterful synthesis of modern and traditional methods that makes the Old Modern quality one of a kind.

What we mean by quality you can trust:

- Extensive research through original plans and pictures makes our models true to life.
- 100% hand-built from scratch, plank by plank.
- Hundreds of hours of work go into our museumquality models.
- Made of quality wood such as western red cedar, mahogany, rosewood, teak, and more
- Chrome, brass, and cast metal fittings and ornaments add richness and verisimilitude
- Each model must pass a demanding quality control process before leaving the workshop and making its voyage to you.

Old Modern Handicrafts carries all manner of ships from every age of sail, and we are also proud to build custom models for our customers. Drop us a line – it's our pleasure to help you tell your story.

Staying at shore? Explore our nautical offerings for the home. Our novelties include vintage-style globes, magnifiers and telescopes, clocks, furniture, and all manner of nautical décor. The same quality of craftsmanship and care is extended to all our products, on land or at sea.

## Zable of Contents






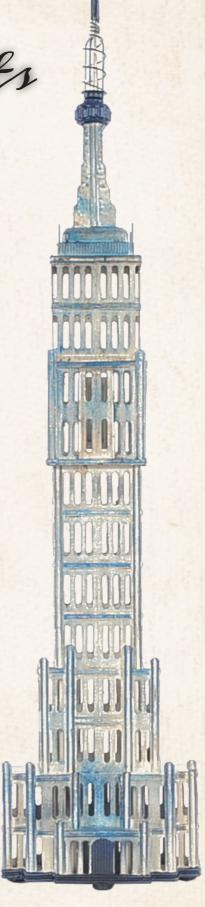


Table of Contents	
How the story began	iii
Steps to Build Our Ship Models	V
Automotive	1
Aviation	11
Globes	15
Armillary	17
Magnifiers & Telescopes	18
Clocks	20
Nautical Décor	21
Miscellaneous	25
Furniture	32
Boats	35
Speedboats	38
Cruise Ships	40
Tall Ships	42
Tall Ships XL	46
Open Hull	47
Half Hull	48
Sailboats & Yachts	49
Display Cases	51





Dong Nai

San Francisco gift fair

Eric V.

Roy

#### the voyage begins

The story of Old Modern Handicrafts begins in a small Vietnamese village by a river. It was a village of master woodworkers, and the home of founder Francisco Vuong. Growing up on a boathouse, Francisco had worked with his hands to make fine crafts ever since he was a child. In 1999, he met a man from New York in quest of unique gifts while in Vietnam. From that relationship, bridging differences in language, culture, and nationality, Old Modern Handicrafts was born.

#### all hands on deck

In 2001, Old Modern Handicrafts opened its first factory in Đồng Nai, a stone's throw from Saigon. Francisco brought workers from his native village to the cosmopolitan city, helping many families find work at a time of national struggle. Francisco also built a small library in the factory, empowering workers with limited education to broaden their horizons.

#### swimming ashore

That same year, Francisco's son, Eric, was a student at the City College of San Francisco. Striving to stay afloat in a new country, he asked his parents for help – but instead of funds, his parents sent ships! This was the start of the U.S. branch of Old Modern Handicrafts. At the San Francisco gift fair, Eric got his first \$10,000 order – serious money for a college kid!

testing the waters

Still finding his sea legs, Eric went to road shows and local fairs to try to sell products. It wasn't always smooth sailing – at his first show in Pasadena, he arrived late and sold only one small airplane. But it was there that a customer told him to try his luck at the Queen Mary. And at the Queen Mary, another friendly soul suggested the Los Angeles gift fair. There Eric and now wife Daisy talked so much, they'd lost their voices by the time they finally got to go home.

#### making waves

Now Old Modern Handicrafts USA was in business. Eric travelled from San Francisco to Vegas, Atlanta, North Carolina, and all around Stateside, netting profits and meeting the big fish. He also started the Wooden Boat USA brand, expanding into real size boats. Old Modern kayaks and canoes hit the water, with one of Eric's first big orders coming from a customer in Brazil.

#### weathering the storm

The 2008 Great Recession hit businesses hard, but Old Modern Handicrafts sailed steadily through the storm. Providence came in the form of a lifeline from the New York Times. The famous newspaper was the first to break the news of the Titanic sinking and reached out to inquire about models of the ship. It was the beginning of a beautiful friendship, as OMH became a bestseller with the NYT for a decade.

#### winds of change

But the boat didn't stop rocking. With the onset of the 2010s, a sea change swept the world. As brick-and-mortar stores went down like sinking ships in the Digital Age, Old Modern Handicrafts segued into online retail. Changes also took place on the workshop floor. In 2012, the company started using laser, computer-controlled, and 3D machines. Handcraftsmanship remained the order of the day, but now it was bolstered by exciting new technologies.

#### stranger tides

2021 and another great wave hits in the form of the COVID-19 pandemic. All kinds of costs, from lumber to freight, rise exponentially – but OMH doesn't sink. In Đồng Nai, the factory keeps up the good work with safety restrictions in place and followed to the letter. In California, the team continues to set its sights high. A new collection named for Eric's daughter, Anne Home, provides a fresh haul of nautical décor. The operation remains shipshape and more than seaworthy.

More adventures are on the horizon!



# Steps to Build Dun Ship Models

Step 1: Prepare materials. Fine lumbers are seasoned and kiln dried to the appropriate humidity level before they are used.

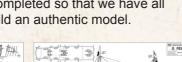
Great products are made from great materials. We acquired the best materials from around the globe including clear grade western red cedar from Canada, exotic woods from south America and Asia, U.S. made Gorilla glue, US Hexcel fiber glass, and other top of the line materials.

Products made of western red cedar are not only beautiful but also free of cracking or warping.



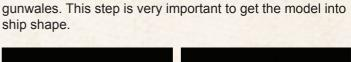
Step 2: Research. Extensive research through original plans and pictures are completed so that we have all

correct information to build an authentic model.





ship shape.









Step 3: Start building. Build the keel, bulkheads and

Step 4: Plank. Planks are cut and bent to the shape of the hull. Each plank is then glued to the bulkhead carefully.





Step 5: Plank some more. A second layer of planking is done. In this particular ship, the second layer consists of many small pieces of wood to form an inlay hull. Planking is a time-consuming process but makes our models much more attractive.



Step 6: Glue. Glue and epoxy are poured evenly into the inside of the hull. Top quality, wood glue is used adequately for planking and to make sure the hull will not split due to humidity changes.



Step 7: Sand. The hull is sanded repeatedly so that the surface is as smooth and shiny as fine furniture.



Step 8: Install the deck. Notice that the deck is laser cut to imitate the actual deck of the original ship.





Step 9: Build stern details. The ship stern section includes admiral cabin, chart house and other details.



Step 10: Build bow details. The ship bow section includes the bow sprit, bow sprit yard, beakhead, and other details.



<u>Step 11</u>: Drill. Gun ports are drilled along the sides of the ship.



<u>Step 12</u>: Paint. The hull is painted with several coats of clear or solid color. Please examine the model to see that our paint job is done very carefully.



Step 13: Build masts.

Masts, including the main mast, foremast and mizzen mast are built. The yard arms and crow's nests are also added at this step.



**Step 14**: **Rigging**. This is a very tedious process that takes our craftsmen many hours to complete.





Step 15: Build railings.



<u>Step 16</u>: Build deck details. Other deck details are added: Lanterns, boat davits, ship's wheel, life boats, deck rooms, belfry, staircase, skylight...

Step 17: Add the sails. The sails are all hand stitched with fine details. They are also seasoned to make the sails look and feel like real.



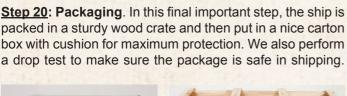
Step18: Finishing touches. Finish up with brass sculptures and decorative ornaments. Our brass ornaments are done in-house. The ornaments are all casted from metal by hand by our skillful craftsmen.



Step 19: Quality control. A final quality control process is conducted to make sure our models are historically accurate, detailed, well-built, and attractive. Each OMH model is uniquely identified by a serial number.



OMH ship models come with a certificate of authenticity signed by our master builder.









Rutomotive



**AJ087 - 1924 BUGATTI TYPE 35 GREEN** 14L x 5.25W x 4.25H inches



AJ088 - 1924 BUGATTI TYPE 35 OPEN FRAME 15.25L x 5W x 4H inches



AJ053 - 1909 ROLLS ROYCE GHOST EDITION 19.5L x 8.5W x 7.5H Inches



AK037 - ALUMINUM CAR 12L x 4.75W x 3H inches




AJ107 - 1937 PLYMOUTH P4 DELUXE BLACK
METAL MODEL CAR

12L x 6W x 4.5H inches



AJ070 - 1957 HARLEY-DAVIDSON SPORTSTER 9L x 5.5W x 3.5H Inches



AJ065 - VOLKSWAGEN BEETLE 11L x 6.5W x 5H Inches



AJ083 - MERCEDES BENZ 300L GULLWING SILVER MODEL

13L x 6.5W x 6H Inches



AJ042 - BLACK VINTAGE MOTORCYCLE
7L x 11W x 8H Inches



AJ061 - MUNICIPAL RAILWAY CABLE CAR 10.5L x 6.5W x 3.5H Inches



AJ111 - CHRISTMAS TRAIN MODEL HANDMADE TIN METAL HANDMADE 27.5L x 6W x 8.5H inches




AR037 - HANDMADE 1960S VOLKSWAGEN BUS CHRISTMAS MODEL 13.5L x 5.5W x 11H Inches





AR036 - HANDMADE 1960S MINI COOPER CHRISTMAS CAR MODEL SET OF 2 6.5L x 3W x 4H Inches



AJ011 - 1829 YELLOW STEPHENSON ROCKET STEAM LOCOMOTIVE 18L x 5W x 12.5H inches



AJ010 - MODEL OF UNION PACIFIC 1:24 21L x 3.75W x 6.5H inches



AJ081 - 1924 ROSE F CAR MODEL T 11.5L x 5.5W x 7H Inches



AJ095 - 1957 FORD COUNTRY SQUIRE STATION WAGON BLUE

12L x 5W x 5H inches



AR007 - HANDMADE TIN CLASSIC NEW YORK
CITY TAXI MODEL

13L x 5W x 5H inches



AJ064 - 1963 ASTON MARTIN DB5 13.5L x 5W x 3.3H Inches



**AJ063 - 1955 PORSCHE 356 SPEEDSTER** 10.5L x 5.3W x 3.5H Inches



AJ096 - 1957 FORD COUNTRY SQUIRE STATION WAGON RED

12L x 5W x 5H inches



AJ079 - 1933 CHECKER MODEL T TAXI CAB 13.5L x 5.5W x 6.5H Inches



AJ100 - 1961 E-TYPE JAGUAR MODEL CAR METAL HANDMADE 13L x 5W x 4H inches



AR012 - VINTAGE FORD MODEL A PICKUP TRUCK
METAL HANDMADE

11L x 4W x 4.5H inches



AJ082 - 1930 BLOWER 4.5L LEMANS CAR MODEL 13.5L x 5W x 5H Inches



AJ078 - 1973 MAD MAX V8 INTERCEPTOR MODEL 11L x 4W x 3.5H Inches



AJ102 - 1941 WILLYS MB OVERLAND JEEP GREEN METAL HANDMADE

11.5L x 5W x 5.5H inches





AJ060 - VINTAGE 30 CWT CHEVROLET 1533X2 13L x 6W x 5.5H Inches



AJ030 - GREEN 1940 WILLYS-OVERLAND JEEP 1:12 11L x 6.5W x 6H inches



AJ104 - 1945 WILLYS CJ-2A OVERLAND OPEN FRAME JEEP MODEL 11.5L x 5W x 6.5H inches



AJ059 - VINTAGE DODGE M42 COMMAND 13.5L x 6W x 6.75H Inches



AJ037 - 1924 BLACK FORD MODEL T 1:12-SCALE 11.5L x 6W x 7H inches



AJ103 - 1940 WILLYS QUAD OVERLAND JEEP MODEL CAR METAL 11.5L x 5W x 6.5H inches



AJ045 - VINTAGE WWII MOTORCYCLE 3D PAINTING 27.5L x 20W x 1.5H Inches



AJ112 - 1939 JOHN DEERE MODEL D TRACTOR METAL HANDMADE 11.5L x 6W x 6.5H inches



AJ108 - 1935 JOHN DEERE MODEL B TRACTOR METAL HANDMADE 11L x 6.3W x 5.5H inches



AJ116 - DEUTZ F4L 514 MODEL TRACTOR **METAL HANDMADE** 10L x 7W x 6H inches



AJ028 - 1931 FORD MODEL A TOW TRUCK 1:12 16.75L x 6W x 6H inches



**AR011 - METAL HANDMADE STEAM ROLLER MODEL** 10.5L x 5.5W x 5H inches



**AR018 - ALFA ROMEO P2 CLASSIC RACING CAR MODEL** 13L x 5W x 3H inches



**AR001 - HANDMADE TIN PROPANE FORKLIFT METAL** 

16.5L x 5.5W x 10H inches



**AR002 - METAL HANDMADE TIN BULLDOZER** 12L x 7.5W x 7H inches



AJ110 - 1926 PENNZOIL TOW TRUCK YELLOW METAL HANDMADE 12L x 6W x 7H inches



**AR003 - METAL HANDMADE TIN CRANE TRUCK MODEL** 18L x 5W x 7.5H inches

- 5 -







AJ109 - 1958 FERRARI 246 F1 MODEL RED **METAL HANDMADE** 13L x 6W x 4H inches



AJ072 - BIG RIG TISSUE HOLDER 19.5L x 5W x 8H Inches



AJ051 - 1928 17EX SPORTS ROLLS ROYCE PHANTOM 13.5L x 4.5W x 4H Inches



**AJ071 - CAMPING TRAILER TISSUE HOLDER** 12L x 5W x 4.5H Inches





15L x 5.5W x 6H Inches



AJ056 - 1911 HARLEY-DAVIDSON MODEL 7D 3.5L x 12.5W x 6H Inches



AJ024 - 1942 INDIAN MODEL 741 GREY MOTORCYCLE 1:7 12L x 4.75W x 5.75H inches



**AJ025 - 1942 YELLOW MOTORCYCLE 1:12** 12L x 4.75W x 8.75H inches



AJ119 - RED HARLEY-DAVIDSON MOTORCYCLE METAL HANDMADE 13L x 6W x 8H inches



AJ120 - 1952 NORTON MANX 1:8 METAL HANDMADE SCALED MODEL



AJ016 - 1886 YELLOW & BLACK BENZ CAR 14L x 8W x 8.75H inches



AJ113 - HARDCORE 67 CHOPPER MOTORCYCLE METAL HANDMADE 12.5L x 5.25W x 8H inches



AR008 - METAL HANDMADE CLASSIC CHEVROLET TOW TRUCK 13L x 5W x 6.5H inches



**AJ029 - 1942 FORDS PICKUP 1:12** 15.25L x 5.5W x 5.5H inches



AJ026 - 1933 RED DUESENBERG J 1:12 14L x 5.5W x 5.25H inches



AR026 - METAL MUSIC CAR COIN BANK MODEL 9.5L x 5.5W x 9.5H Inches



**AJ021 - 1967 VOLKSWAGEN DELUXE BUS 1:18** 12.5L x 4.75W x 7.5H inches



**AJ020 - 1938 RED FIRE ENGINE FORD 1:40** 14.5L x 5W x 5.5H inches



AJ018 - 1949 FORD WAGON CAR W/TWO SURFBOARDS 11.75L x 4.75W x 6H inches





AJ017 - 1947 CHEVROLET SUBURBAN W/CANOE 1:14

14L x 5.5W x 7H inches



AJ019 - FORDS WOODY-LOOK COUNTRY SQUIRE W/ KAYAK 13.5L x 5.5W x 6.5H inches



AR027 - HANDMADE 1910S FIRE ENGINE TRUCK MODEL 15L x 5.5W x 6H Inches



AR029 - HANDMADE 1930S FORD MODEL AA
FUEL TANKER MODEL
11L x 5W x 4.5H Inches



AR030 - HANDMADE VINTAGE TOW TRUCK MODEL

12L x 5.5W x 5.25H Inches



AR031 - HANDMADE BRAVADO RAT-TRUCK GTA V MODEL 10.5L x 5W x 5H Inches



AR025 - HANDMADE 1956 MASSEY HARRIS
333 TRACTOR MODEL
9L x 6W x 7H Inches





AJ039 - 1963-1967 BLUE CHEVROLET CORVETTE 1:9-SCALE 18L x 6W x 4.5H inches



AJ036 - VOLKSWAGEN CAR TRIP MODEL 11.5L x 5.5W x 6H inches



**AJ038 - BUGATTI TYPE 35 1925-1929** 14L x 5.5W x 4H inches



AR009 - CLASSIC CAMPER WITH PHOTO FRAME PIGGY BANK METAL

9L x 8W x 8H inches




AJ084 - RED TRAILER TISSUE HOLDER 11.5L x 5W x 6H Inches



AR010 - 1966 ICECREAM TRAILER METAL HANDMADE

9.5L x 7.5W x 7.75H inches





AJ089 - 1934 DUESENBERG MODEL J WALL HANGERS 16.5L x 8W x 0.5H inches

### Rviation



**AJ001 - AIRPLANE PROPELLER** 



AJ003 - 1943 GREY MUSTANG P51 1:40 12.25L x 13.5W x 5.75H inches



AJ002 - 1944 F4U-4 CORSAIR 1:31 13L x 14W x 6H inches

AJ005 - 1917 RED BARON FOKKER TRIPLANE 12.75L x 11.5W x 5.5H inches




AJ007 - F4U CORSAIR 1942 1:12 41.5L x 45.25W x 16.5H inches



AJ006 - 1916 SOPWITH CAMEL F.1 1:20

AJ008 - AH-64 APACHE 1:39 18L x 17W x 9H inches



AJ043 - WRIGHT BROTHERS' AIRPLANE 33L x 17W x 7.5H inches



AJ009 - 1960S U.S. ATTACK HELICOPTER 1:46 13.75L x 11.75W x 4.75H inches



AJ014 - YELLOW CURTIS JENNY PLANE 1:18 19L x 27W x 7.5H inches



AK005 - ALUM AEROPLANE 13L x 22.5W x 10.5H inches



AJ049 - GRUMMAN F6F HELLCAT 14.5L x 12W x 6H Inches



AJ052 - B-25 MITCHELL BOMBER 16.5L x 12W x 4H Inches



AJ090 - 1943 REPUBLIC P-47 BOMBER-FIGHTER 12L x 14W x 4.375H inches



AJ015 - 1918 YELLOW CURTISS JN-4 1:24 11L x 13.25W x 4H inches



AK010 - ALUM SEAPLANE 16.5L x 17W x 7H inches




AJ048 - B-17 FLYING FORTRESS 13L x 17.5W x 4.5H Inches



AJ092 - 1940s U.S. TWIN-ENGINE FIGHTER PLANE 13.5L x 18.25W x 5H inches



**AJ091 - 1940s U.S. HEAVY BOMBER PLANE** 13.25L x 21.25W x 3.75H inches




AJ062 - STEAMPUNK AIRSHIP 14L x 10W x 4.5H inches



AR039 - LUNAR ROVING VEHICLE MODEL 9.5L x 5.5W x 5H inches



AR033 - MAGELLAN SPACECRAFT MODEL 8.5L x 7W x 8H inches



AR032 - APOLLO 11 SPACECRAFT MODEL 8.5L x 4W x 8.5H inches



AJ080 - STEAMPUNK AIRSHIP MODEL 14L x 5W x 12H inches

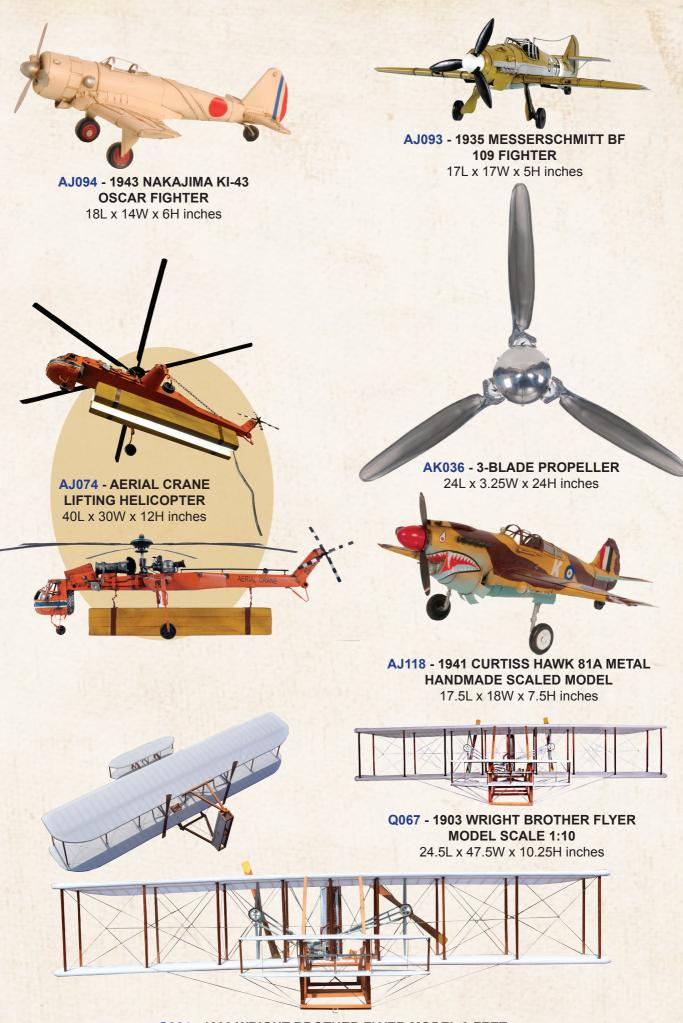


9L x 19W x 11H inches





AJ117 - 1943 MUSTANG P-51 FIGHTER 3D MODEL PAINTING FRAME 43.5L x 9W x 23.5H inches



Q064 - 1903 WRIGHT BROTHER FLYER MODEL 8-FEET 48L x 96W x 24H inches

# Globes



AK024 - BONE GLOBE WITH ALUMINUM BASE 6.5L x 6.5W x 14.5H inches



AK009 - ALUM GLOBE BOOKEND SET OF TWO 6.75L x 4.5W x 7.75H inches



ND033 - GLOBE ON TRISTAND 11L x 11W x 22.5H inches



AK003 - ALUM GLOBE 13 INCHES 14.5L x 13W x 21H inches



ND032 - GLOBE IN BRASS RINGS 7.5L x 8W x 16.5H inches



AK020 - AIRPLANE ON GLOBE W BRASS STAND 8.5L x 10W x 18H inches



AK015 - ALUMINIUM GLOBE 16L x 16W x 15H inches



NG023 - RED GLOBE 13 INCHES WITH CHESS HOLDER 16.5L x 16.5W x 22H inches



NG001 - GLOBE DRINK CABINET 17 3/4 INCHES 22L x 22W x 37H inches



NG003 - GLOBE BAR 17 3/4 INCHES - 3 LEGS 26L x 26W x 45H inches



NG005 - GLOBE BAR 13 INCHES 4 LEGGED STAND-RED 17L x 17W x 22H inches



NG007 - GLOBE BAR 8 3/4 INCHES 13L x 13W x 15H inches



NG004 - GLOBE DRINK TROLLEY 16.5 INCHES - RED 32L x 20W x 36H inches



NG018 - GLOBE BAR TABLE 13 INCHES 4 LEGS STAND - RED 17L x 17W x 35H inches



NG017 - GLOBE POKER SET 8.5L x 8.5W x 11H inches



NG015 - WHITE GLOBE
13 INCHES W/CHESS HOLDER
13L x 13W x 20H inches



NG019 - RED GLOBE
13 INCHES W/CHESS HOLDER
15L x 13W x 19H inches

# Rmillany




**AK023 - BRASS ARMILLARY** WITH COMPASS ON WOOD BASE 7L x 7W x 11H inches



ND042 - ARMILLARY SPHERE ON WOOD BASE 7L x 7W x 11.5H inches





**AK011 - ALUM ARMILLARY** 10L x 8.5W x 12.5H inches




**AK016 - BRASS ARMILLARY** WITH WOOD STAND 25L x 25W x 45.75H inches



**AK030 - BRASS ARMILLARY** ON WOODEN BASE 10L x 8W x 14.25H inches



**AK027 - BRASS ARMILLARY** 7L x 5.5W x 8.5H inches



**AK043 - BRASS ARMILLARY 8 INCHES** 6L x 3W x 8H inches

# Magnifiers & Telescopes



ND055 - BINOCULAR WITH STAND 9L x 8W x 15.5H inches



**ND018 - TELESCOPE WITH** STAND-40 INCH 40L x 2.6W x 58H inches



STAND-40 INCH

40L x 2.6W x 62H inches

**AK013 - BRASS BIG MAGNIFIER GLASS W/ WOODEN BASE** 

14.5L x 7.5W x 28H inches



ND021 - TELESCOPE WITH STAND- 18 INCH 17.5L x 2.25W x 26H inches



AK044 - SET OF 4: **MAGNIFIER LETTER OPENER BOTTLE OPENER & CANDLE** SNUFFER

3.75L x 3.75W x 13.25H inches

**ND020 - VICTORIAN MARINE TELESCOPE** 

40L x 2.6W x 64H inches

ND022 - TELESCOPE WITH STAND-9 INCHES 10.5L x 1.25W x 18H inches



ND025 - HANDHELD TELESCOPE W LEATHER OVERLAY-15 INCHES 15L x 2.25W x 2.25H inches



ND023 - HANDHELD **TELESCOPE IN WOOD BOX** 16L x 2.25W x 2.25H inches



ND024 - HANDHELD TELESCOPE IN WOOD BOX

15L x 1.5W x 1.5H inches



ND026 - SQUARE HANDHELD **TELESCOPE-16 INCHES** 17.25L x 1.75W x 2H inches



ND027 - FOLDING BINOCULAR IN WOOD BOX 3L x 4.25W x 1H inches



ND028 - FOLDING MONOCULAR IN WOOD BOX

4L x 2.5W x 2H inches



ND029 - BINOCULAR W LEATHER OVERLAY IN WOOD BOX 5.25L x 5W x 2.25H inches



ND030 - OPERA GLASSES W MOP IN WOOD BOX 4L x 1.75W x 1.25H inches



ND031 - BINOCULAR W MOP OVERLAY IN WOOD BOX

5.25L x 4.75W x 2.25H inches



ND039 - MAGNIFIER IN WOOD BOX- 2 INCHES 4L x 1.5W x 0.25H inches



AK002 - BRASS BINOCULAR W LEATHER CASE

3L x 5.5W x 5H inches



ND040 - MAGNIFIER IN WOOD BOX- 5 INCHES 5L x 5W x 12H inches



AK018 - WOOD/BRASS BINOCULAR ON STAND 8L x 8W x 11H inches



AK019 - BRASS BINOCULAR ON STAND 7L x 7W x 11.5H inches




ND041 - MAGNIFIER IN WOOD BOX- 4 INCHES 9L x 4W x 1H inches

## Clocks



**AK038 - AEROPLANE TABLE CLOCK** 13.5L x 3W x 4.5H inches



AK004 - BRASS SEE THRU CLOCK DOUBLE 2.5L x 3.75W x 10.5H inches



AK031 - CLOCK, ARMILLARY & **GLOBE ON WOOD BASE** 5.5L x 24W x 10.75H inches

AK006 - BRASS COMPASS & CLOCK W/WOODEN CASE 6L x 4.25W x 5.5H inches



AK001 - BRASS/ ALUM. LAMP POST CLOCK ONE SIDED 3.75L x 8W x 16.25H inches



**AJ057 - BLACK GASOLINE 66 GAS PUMP CLOCK** 5.5L x 5.5W x 12H inches



**AK017 - PAPER WEIGHT CLOCK** 6.5L x 6W x 8H inches



**AK026 - BRASS REVOLVING SANDTIMER** 4.5L x 4.5W x 8.5H inches






AK028 - BRASS TABLE CLOCK 3.75L x 8W x 16.25H inches

# Nautical Décon



AK014 - ALUM/ WOOD **COASTER S/6 ON SHIP WHEEL** 8L x 12W x 14H inches



ND004 - MAKERS TO THE **QUEEN COMPASS W** LEATHER CASE 3L x 3W x 0.8H inches



ND002 - BINNACLE **COMPASS LARGE** 9L x 7.25W x 7H inches





ND003 - BEETLES COMPASS W **LEATHER CASE** 



3L x 3W x 0.8H inches



ND001 - BINNACLE COMPASS 6L x 5.25W x 6H inches



**ND006 - DRUM COMPASS** 2.6L x 2.6W x 2.2H inches



**AK008 - ALUM BOAT SMALL** 9L x 3.25W x 12.25H inches




ND035 - SHIP WHEEL-36 INCHES 36L x 36W x 2H inches



ND036 - SHIP WHEEL-30 INCHES 30L x 30W x 2H inches



ND034 - SHIP **WHEEL-24 INCHES** 24L x 24W x 2H inches



**T294 - SHIP WEATHERVANE** 29.5L x 9.25W x 24H inches



ND047 - TITANIC SHIP **BELL - 6 INCHES** 6L x 6W x 6.5H inches ND048 - TITANIC SHIP **BELL - 8 INCHES** 8L x 8W x 11.5H inches



**ND050 - VICTORY BELL** 7L x 11.5W x 14.5H inches



**AJ041 - VINTAGE LIGHTHOUSE** 4.5L x 4.5W x 11.5H inches

ND046 - SHIP BELL-10 INCHES 12L x 9W x 10H inches



ND053 - FIRE LAST CALL **HAND BELL- 6 INCHES** 5.5L x 5.5W x 10.5H inches



**ND051** HAND BELL 6 INCHES 6L x 6W x 11H inches



**ND058 - PORTHOLE MIRROR** 9.5L x 8W x 2H Inches





**AK033 - ALUMINUM WALL MIRROR WITH STORAGE** 21L x 21W x 3.5H Inches





AK034 - 100 YEAR CALENDAR & COMPASS **QUOTE SET OF 2** 

100 year Calendar: 3.75L x 3.75W x 0.5H Inches Compass Quote: 3L x 3W x 0.75H Inches





ND060 - PORTHOLE MIRROR 12 INCHES 12L x 12W x 2H Inches



ND009 - GIMBALED **COMPASS ON TRISTAND** 5L x 5W x 8.5H inches



ND010 - GIMBALED **COMPASS ON WOOD BASE** 4.75L x 4.75W x 6.5H inches



ND057 - STAR FISH CANDLE HOLDER 4.5L x 4.5W x 5H Inches



**ND011 - GIMBALED COMPASS** 5L x 4.5W x 5.5H inches



**LEATHER CASE (SMALL)** 4L x 4W x 2.5H inches





**ND016 - NAUTICAL SEXTANT IN** WOOD BOX (MEDIUM) 4.5L x 4W x 2.5H inches



ND013 - SUNDIAL COMPASS IN WOOD BOX (MEDIUM) 4.5L x 4.5W x 2.5H inches

ND014 - SUNDIAL COMPASS IN WOOD BOX (LARGE) 5L x 5W x 4H inches



ND017 - NAUTICAL SEXTANT IN WOOD BOX (LARGE) 8L x 8.5W x 4.5H inches



ND008 - GIMBALED COMPASS ON BRASS STAND 3.5L x 3.5W x 7H inches



ND012 - SUNDIAL COMPASS IN WOOD BOX (SMALL) 3.25L x 3.25W x 3.25H inches





AK040 - HORSE STATUE WITH BASE 12.5L x 5W x 11H inches



AK042 - HORSE STATUE 13.5L x 4W x 16H inches



AJ027 - ORANGE **VINTAGE VIOLIN** 12L x 10.5W x 19.5H inches

## Miscellaneous



**AJ031 - ORANGE VINTAGE** VIOLIN 1:2 4.25L x 2W x 11.75H inches



AJ013 - 1911 HMV **GRAMOPHONE** MONARCH MODEL V 14.5L x 10W x 15.5H inches



ND061 - WOODEN GAME SET WITH BRASS GOBLET 8L x 5.25W x 2.5H Inches



**AK054 - ALUMINIUM PINEAPPLE** STORAGE DECOR 14L x 5.5W x 5.5H Inches



AJ114 - 1901 EDISON STANDARD MODEL A NEW STYLE PHONOGRAPH 10L x 15W x 17H Inches



AK032 - WOODEN/ ALUMINIUM X-O GAME 11.25L x 11.25W x 2.5H inches



**AK029 - ALUM/ WOODEN TROPHY BIG** 




4.5L x 6.5W x 12.5H inches



**AK053 - ALUMINIUM** WINE COOLER 15L x 9.5W x 9.5H Inches



**AJ047 - VINTAGE SUITCASE** 30L x 8W x 11.5H inches



**AJ035 - EMPIRE STATE BUILDING SAVING BOX** 5.5L x 3.5W x 26H inches



AJ033 - ARC DE TRIOMPHE SAVING BOX 7.5L x 2.5W x 7H inches




**AIR BALLOON** 

8.5L x 8.5W x 14.5H Inches



**BD003 - BROOKLYN BRIDGE** 30.75L x 4.25W x 7.5H Inches

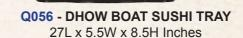


AJ034 - PISA TOWER **SAVING BOX** 4L x 4W x 12.5H inches

Q059 - WOODEN SUSHI BOAT SERVING TRAY SMALL 16.75L x 6.25W x 3.37H Inches



**Q057 - CHRIST CRAFT OVAL TRAY** 12.5L x 8.5W x 2H Inches





**Q058 - CHRIST CRAFT RECTANGULAR TRAY** 14.5L x 9W x 1.5H Inches



AJ050 - 1870 THE HIGHWHEELER BOOKEND
12L x 5.25W x 8.5H Inches

37L x 7W x 2H Inches



AJ105 - 1930S KEYSTONE 8MM FILM PROJECTOR MODEL R-8 DISPLAY-ONLY

11.5L x 4W x 14H Inches



PROJECTOR METAL HANDMADE 8.5L x 3W x 12.5H Inches



AJ012 - GAS PUMP W/CLOCK 1:4 7.5L x 4.5W x 21H inches



**AR014 - VINTAGE NEW YORK CITY CHECKER TAXI SHADOW BOX** 13L x 3.5W x 11.5H Inches



AJ115 - 1945 TRIUMPH GERMAN TYPEWRITER HANDMADE **DISPLAY-ONLY** 8.5L x 8.5W x 6H Inches



**AR021 - HANDMADE VINTAGE TELEPHONE COIN BANK** 8.5L x 5W x 7H Inches



**AR016 - VINTAGE DOUBLE DECKER LONDON BUS SHADOW BOX** 16.5L x 4.5W x 15H Inches



**PANTHER HELMET METAL HANDMADE** 



AJ077 - WALL-E METAL ROBOT 8L x 6W x 9H Inches







**AR020 - HANDMADE WARSHIP CANNON MODEL** 11L x 5W x 6H Inches



**AR004 - METAL DECORATIVE** HANDMADE TIN MEDIEVAL **ARMOR SUIT** 6.5L x 4.75W x 21H Inches



**ROMAN HELMET** 15L x 14W x 12H inches



ND056 - GERMAN HELMET 12.5L x 9W x 8H inches



ND038 - FIREMAN **HELMET** 12L x 10W x 11H inches





**AR022 - CANNON SUR ROUES** 

**GRANDEUR NATURE MODEL** 

**AR040 - AMERICAN CIVIL WAR ARTILLERY MODEL** 12L x 6W x 6H Inches



**AR005 - METAL DECORATIVE** HANDMADE TIN MEDIEVAL **ARMOR SUIT** 8L x 4.75W x 18H Inches



**AR023 - LOUIS XIV CANNON MODEL** 11L x 5.5W x 3H Inches



MS001 - METAL PREDATOR WITH BOW & ARROW 6L X 6.5W x 8.5H inches



WITH SHIELD & SWORD 8L X 4.75W x 8.5H inches



WITH SPEAR 8L X 5.5W x 9.5H inches



MS004 - METAL ROBOCOP POSE 1 6.5L X 5.5W x 8H inches



MS006 - METAL ALIEN XENOMORPH XX121

12L X 4W x 7H inches



MS005 - METAL ROBOCOP POSE 2 6.5L X 5.5W x 6H inches




MS007 - METAL DINOSAUR ON A RAMPAGE 17L X 10W x 17H inches




MS018 - METAL PREDATOR WITH BOW & ARROW POSE 2

6L X 7W x 9H inches



MS019 - METAL PREDATOR WITH CHAIN FLAIL & SHIELD 6L X 7W x 9H inches





**MS011 - ASIAN STYLE BICYCLE CARD HOLDER** 

6.5L X 4W x 6H inches



**MS012 - HOLDING UP THE HEAVENS UNIQUE WINE HOLDER** 6L X 7.5W x 6H inches



**SLEIGH RIDE WINE HOLDER** 

**MS010 - EAGER PUPPY WINE** HOLDER

12L X 6.5W x 13H inches



**MS013 - ASIAN STYLE RICKSHAW DRIVER CARD HOLDER** 

7L X 4W x 6H inches



**MS008 - ON THE VINE** 



**MS017 - ON THE VINE EMBELLISHED METAL CARRIAGE WINE HOLDER** 14L X 6W x 10H inches



**MS009 - ASIAN STYLE RICKSHAW PULLER WINE HOLDER** 14L X 6W x 8.5H inches



**MS015 - ASIAN STYLE** TRANQUILITY BOAT BASKET 16.5L X 6W x 8H inches



#### Funniture



**K085 - CANOE WINE SHELF** 74L x 24.5W x 12.5H inches



**K079 - CANOE BOOK SHELF** 90L x 31W x 20.5H inches



K079N - CANOE BOOK SHELF VERSION 2

90L x 31W x 20.5H Inches





K192 - CANOE BOOK SHELF SMALL 18.5L x 7W x 34.3H Inches

K167 - HALF-SURFBOARD SHELF 69.5L x 9W x 8H inches







- 33 -



AH001 - ANNE HOME - ROUND END TABLE 19L x 18.75W x 22H inches



AH002 - ANNE HOME - X-SHAPE BAR CART 26.25L x 16.5W x 30.5H inches



AH003 - ANNE HOME - ROUND 2-TIER SERVING TROLLEY 21L x 17.5W x 30H inches



AH004 - ANNE HOME - SERVING TROLLEY 29.75L x 18.75W x 23.375H inches



AH005 - ANNE HOME - ELEGANT SERVING TROLLEY 28.25L x 17W x 29H inches







B013 - INDIAN GIRL CANOE 24L x 5W x 7H inches






B002 - BOSTON WHITEHALL TENDER 24.5L x 6W x 6H inches



**B016 - PETERBOROUGH CANOE** 23.5L x 4.75W x 6H inches

B078 - KAYAK MODEL 42L x 5.5W x 5H inches



30.51 x 5W x 26.5H



B036 - VIKING SMALL 15L x 9W x 12.5H inches



B405 - CHINESE JUNK NATURAL FINISH 27L x 7W x 22.5H Inches



B030 - CHINESE JUNK 27L x 7W x 24.5H inches



B311 - DRAKKAR VIKING 6 INCHES 6.25L x 3.75W x 5.125H inches






B318 - DRAKKAR VIKING 12.5 INCHES 12L x 7.5W x 10H inches



**B058 - XEBEC** 35L x 7W x 27H inches



B066 - LA CONFIANCE PAINTED 24.5L x 6.5W x 21H inches



**B039 - DICKIE WALKER** 25.3L x 6W x 21.5H inches



**B046 - SEGUIN** 26L x 6W x 23H inches



B022 - DICKIE WALKER XXXL 122L x 32.5W x 110H inches



**B044 - SHRIMP BOAT** 25L x 13.5W x 22H inches




B200 - CSS VIRGINIA 28L x 7W x 9H inches



B070 - KING MISSISSIPI 30L x 17W x 7H inches



B198 - HEMINGWAY PILAR BOAT 27.5L x 7.5W x 15H inches



**B199 - USS MONITOR** 24.5L x 7W x 10.5H inches



**B083 - VENETIAN GONDOLA** 



B105 - DOLPHIN PAINTED 26L x 5W x 13H inches



## Speedboats



B019 - RUNABOUT SM 16L x 5W x 5H inches



B060 - CHRIS CRAFT RUNABOUT PAINTED 32L x 10W x 9H inches



B026 - AQUARAMA EXCLUSIVE EDITION



B085 - AQUARAMA MEDIUM



**B089 - RIVARAMA E.E.** 37L x 10.5W x 11H inches



B103 - RIVA RIVARAMA WINE HOLDER WITH LED LIGHTS 37L x 10.5W x 11H inches



B108 - RIVA AQUARAMA RC READY 35L x 9W x 10H Inches



B176 - RIVA ARISTON 35L x 9W x 10H inches



32L x 12.5W x 10H inches

B320 - FERRARI HYDROPLANE MEDIUM

23.5L x 9W x 6.5H inches



B336 - RIVA AQUARAMA PAINTED WITH RC MOTOR 35L x 10W x 9.5H inches



B094 - ITALY SPEEDBOAT RIVARAMA MODEL 37L x 10.5W x 11H inches



B086 - RIVA AQUARAMA PAINTED MEDIUM 26.5L x 8W x 9H inches



B113 - RIVA TRITON PAINTED 36L x 11W x 10H inches



B133 - FERRARI HYDROPLANE READY FOR RC 33.5L x 14W x 10H inches



B190 - CHRIS CRAFT TRIPLE COCKPIT MEDIUM 24L x 6.75W x 7H inches



B193 - CHRIS CRAFT RUNABOUT MEDIUM 24.5L x 7W x 7.75H inches



**B035 - CHRIS CRAFT TRIPLE COCKPIT PAINTED** 32L x 9W x 8.5H inches



B071 - CHRIS CRAFT COBRA PAINTED 33L x 10.5W x 10H inches



B033 - CHRIS CRAFT RUNABOUT 32.5L x 9.25W x 9H inches



**B294 - CHRIS CRAFT TRIPLE COCKPIT MEDIUM** 24.5L x 8W x 9.5H Inches



B409 - RIVA AQUARAMA WITH RC MOTOR MEDIUM 26.5L x 8W x 9H inches

## Orvise Ships



C051 - EMPRESS OF IRELAND 32.5L x 4.5W x 13.25H inches



C018 - SS FRANCE PAINTED 32L x 4W x 11H inches



C003 - NORMANDIE PAINTED 31.5L x 11.5W x 4.5H inches



C019 - QUEEN MARY 32L x 10.5W x 4.5H inches



C026 - NORMANDIE PAINTED LARGE 41L x 5.5W x 14.5H inches



C038 - MAJESTY OF THE SEAS 31L x 6W x 12.5H inches



C028 - QUEEN MARY II L 40L x 5.5W x 13H inches



C048 - DIAMOND PRINCESS 32L x 6.5W x 12.5H inches




C005 - QUEEN MARY L 40L x 5W x 12H inches



B082 - VIKING SPORT CRUISER 36L x 12W x 19H inches



C032 - WASHINGTON FERRY 25L x 5W x 11H inches



C016 - TITANIC PAINTED SMALL 25L x 3.5W x 10H inches C013 - TITANIC PAINTED MEDIUM 32L x 4W x 11H inches C012 - TITANIC PAINTED LARGE 40L x 4.5W x 14H inches

C023 - TITANIC PAINTED XL

56L x 6W x 19.25H inches




AJ044 - TITANIC FRONT BOW 3D PAINTING 28L x 20W x 4.5H inches



C082 - SS UNITED STATES 32L x 4W x 9H inches



C053 - STATEN ISLAND FERRY 24L x 6W x 10.5H inches



C129 - RMS TITANIC LIFEBOAT NO 7 MODEL 22.5L x 7.25W x 6H Inches




C057 - TITANIC WITH LIGHTS 32L x 4W x 13H inches



AJ046 - TITANIC 3D PAINTING 47L x 22W x 3H Inches




**B408 - USS ALABAMA BB-60** 42.5L x 7W x 15.75H Inches







T123 - CUTTY SARK (NO SAIL) 34.5L x 12W x 24.5H inches




T175 - VICTORY SMALL 19.5L x 7W x 18H inches



T021 - FAIRFAX 34.25L x 10.5W x 32H inches



**T289 - BEAGLE** 32L x 9W x 29H inches




T359 - HMS SOVEREIGN OF THE **SEAS SMALL** 20L x 7W x 19.3H inches



T016 - CUTTY SARK 34L x 12W x 27.5H inches **T014 - CUTTY SARK SMALL** 22L x 5.5W x 17H inches



**T034 - HMS VICTORY EE** 37L x 12W x 36H inches T033 - HMS VICTORY MID SIZE EE 30L x 10W x 27H inches



T212 - HMS VICTORY **COPPER BOTTOM** 38.5L x 12.75W x 32.25H inches




**T094 - HMS ENDEAVOUR** 38L x 13W x 32H inches



**T076 - SOVEREIGN OF** THE SEAS MID SIZE EE 29L x 9W x 27H inches

**T077 - SOVEREIGN OF THE SEAS** 35L x 12W x 37H inches



**T101 - HMS VICTORY PAINTED** 37L x 12W x 36H inches



T191 - HMS SURPRISE 37L x 12W x 31H inches

T357 - HMS SURPRISE MEDIUM 27.5L x 8.25W x 26.75H inches




T107 - HMS BOUNTY 37L x 10W x 30H inches



**T086 - ZEVEN PROVINCIEN** 36.7L x 11.75W x 31.7H inches



T027 - FRIESLAND 37L x 11W x 35H inches T026 - FRIESLAND MEDIUM



T059 - ROYAL LOUIS E.E. 37L x 12W x 36H inches



T071 - SOLEIL ROYAL MEDIUM 28L x 10W x 27H inches T072 - SOLEIL ROYAL

36L x 11W x 33H inches



**T125 - BATAVIA** 37L x 10.5W x 29.25H inches




29.5L x 9W x 28H inches

T102 - WASA EXCLUSIVE EDITION
38L x 11W x 33H inches

T081 - WASA MEDIUM



T147 - SAN FELIPE SMALL 19L x 7W x 18H inches



28L x 9.5W x 26H inches

T063 - SAN FELIPE EXCLUSIVEEDITION
37L x 12W x 35H inches


**T203 - SAN FELIPE MEDIUM** 



T149 - ST. ESPIRIT 33L x 9W x 32H inches



T018 - EL CAZADOR 24L x 8W x 24H inches



**T062 - S.S. GAELIC** 32.5L x 9W x 24.25H inches



T003 - AMERIGO VESPUCCI PAINTED 36L x 9W x 32H inches



**T264 - GOTO PREDESTINATION PAINTED** 

37.5L x 11.5W x 33H inches



**T266 - GOTO PREDESTINATION SMALL** 

22L x 7.5W x 21.5H inches



T202 - RRS DISCOVERY 34.7L x 5W x 26H inches



**T116 - J.S. ELCANO** 

37.5L x 12W x 24.5H inches



**T141 - CHRISTIAN RADICH** 37L x 11W x 30H inches



**T115 - ESMERALDA PAINTED** 37L x 12W x 24.75H inches



**T114 - HARVEY PAINTED** 35L x 8.3W x 26H inches



T111 - HARVEY 35L x 8.3W x 26H inches



**T295 - BLACK PEARL PIRATE SHIP** 35L x 10.5W x 29H inches

**T305 - BLACK PEARL PIRATE** SHIP MEDIUM 28L x 8W x 24H inches

**T358 - BLACK PEARL PIRATE SHIP** SMALL

20L x 6.5W x 19H inches



T135 - LYNX PAINTED 34L x 7W x 27H inches



T020 - DANMARK 34.5L x 12W x 25H inches



T194 - PIRATE SHIP EXCLUSIVE **EDITION** 

37L x 11.5W x 32H inches



T363 - NEMESIS 55L x 12.6W x 3.5H inches

#### Tall Ships XL




T032 - HMS VICTORY XL 58L x 17W x 53H inches



T190 - SAN FELIPE XL LIMITED EDITION 56L x 16W x 50.5H inches



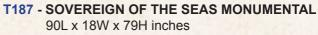
T103 - USS CONSTITUTION XL 72L x 20W x 60H inches



T170 - SOVEREIGN OF THE SEAS XL LIMITED EDITION 58L x 17W x 53H inches



T068 - SAN FELIPE XXL LIMITED EDITION 88L x 23.75W x 82H inches

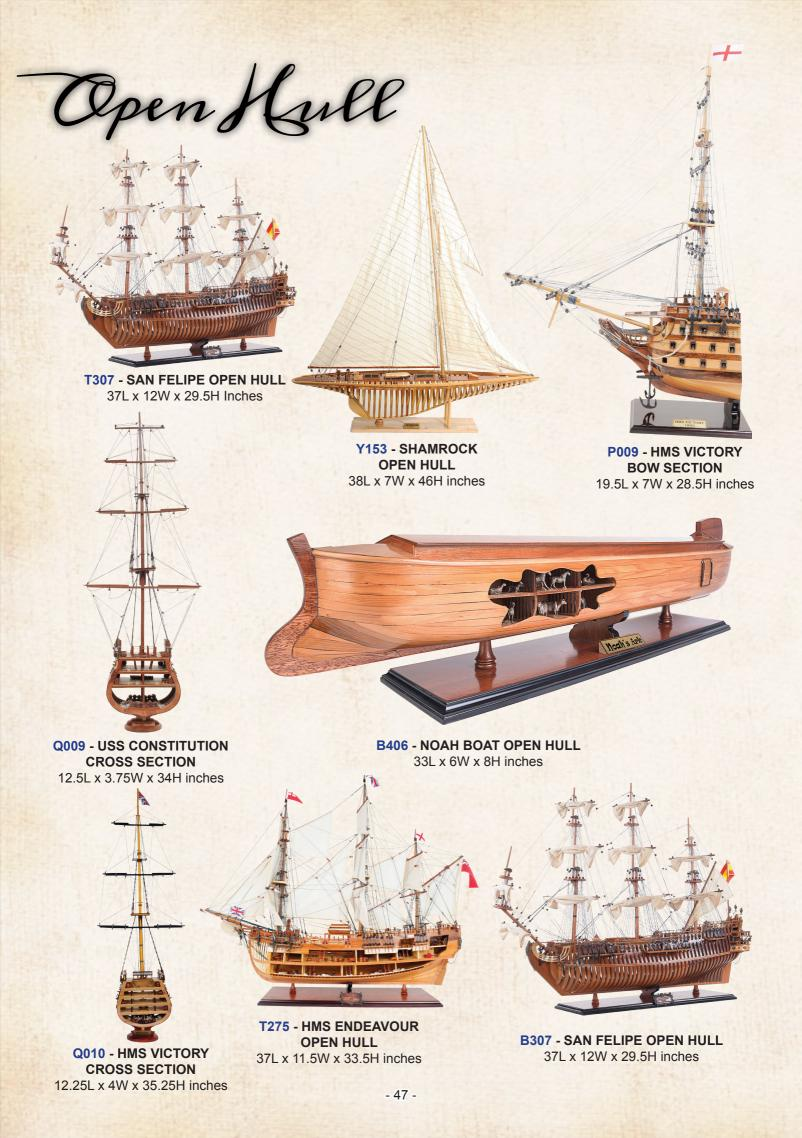




T144 - USS CONSTELLATION XL 56L x 11W x 50H inches



T211 - SAN FELIPE MASSIVE 13 FOOT LONG MUSEUM QUALITY LIMITED EDITION 157.48L x 39.37W x 129.92H inches



### HalfKull



H067 - RIVA AQUARMA HALF HULL 31.5L x 4.5W x 11.75H inches



H008 - PEN DUICK HALF-HULL SCALED MODEL BOAT YACHT HANDMADE 35.5L x 0.5W x 12H inches



H011 - SHAMROCK BROWN/WHITE PAINTED HALF-HULL MODEL BOAT YACHT HANDMADE 35.5L x 0.5W x 12H inches



H009 - RAINBOW HALF-HULL SCALED MODEL BOAT YACHT HANDMADE 35.5L x 0.5W x 12H inches



H068 - FERRARI HYDROPLANE HALF HULL 18.5L x 13W x 16H inches

10 feet



H069 - CANOE HALF HULL 10 FEET 107L x 12.375W x 15.375H inches





# Sailboats & Yachts



Y018 - ENDEAVOUR 40L x 8W x 48.5H inches



Y139 - ENDEAVOUR **YACHT PAINTED** 24L x 4.5W x 31.5H inches



Y044 - SHAMROCK YACHT L 39.5L x 7W x 48.5H inches Y047 - SHAMROCK MID 32L x 6W x 38H inches



Y128 - SKIPJACK PAINTED



Y062 - OMEGA YACHT 30L x 7W x 45H inches



Y019 - ENDEAVOUR XL

60L x 10.8W x 72H inches

Y025 - ENTERPRISES SM 25L x 5W x 32H inches



Y068 - ENDEAVOUR SM 24L x 5W x 31H inches



Y011 - COLUMBIA SM 24L x 5W x 31H inches Y155 - COLUMBIA YACHT L 39L x 7W x 46.5H inches



29L x 6W x 31H inches



Y070 - PEN DUICK PAINTED 26.5L x 5W x 30.7H inches



Y075 - BLUENOSE II FULLY **ASSEMBLED** 

38.5L x 6.5W x 32.75H inches



Y074 - BLUENOSE II XL 100L x 15W x 84H inches

Y095 - BLUENOSE II PAINTED L 47L x 9W x 41H inches





Y096 - BRISTOL YACHT 29.3L x 8.5W x 45.8H inches



Y033 - PEN DUICK SM 24L x 4W x 25.5H inches



Y001 - AMERICA 33L x 5.5W x 28H inches



Y081 - VICTORY YACHT PAINTED 29L x 9.5W x 47H inches



Y004 - ATLANTIC YACHT 36.5L x 6.5W x 32.25H inches



Y110 - LA GASPÉSIENNE PAINTED 43L x 5.5W x 31.25H inches



Y035 - PEN DUICK 28.5L x 5W x 31.5H inches




**B057 - WANDERBIRD** 38L x 7W x 29H inches




Y214 - AMERICA CUP RACING YACHT FULLY ASSEMBLED MODEL

33L x 5.5W x 28H inches



Y211 - BLUENOSE II **FULLY ASSEMBLED** 29.5L x 5W x 24H Inches

## Display Cases



P016 - DISPLAY CASE FOR CRUISE LINER MID 38.5L x 9.5W x 16H inches

P019 - DISPLAY CASE FOR CRUISE LINER LARGE 44.75L x 9.25W x 15H inches



P033 - DISPLAY CASE FOR MIDSIZE **TALL SHIP NATURAL WOOD** 36L x 13W x 31.5H inches



P002 - TABLE TOP DISPLAY CASE 40L x 13.75W x 39.25H inches



P020 - DISPLAY CASE FOR

**SPEED BOAT** 37.5L x 164W x 15H inches



**P010 - FLOOR STANDING DISPLAY** CASE LARGE 40L x 13.75W x 69H inches

P001 - DISPLAY CASE FOR XL SHIP NO GLASS 65L x 23W x 75H inches



P035 - FLOOR STANDING **DISPLAY CASE SMALL** 26.5L x 11W x 49.75H inches



P058 - OPEN DISPLAY CASE FOR MIDSIZE TALL SHIP 35.4L x 13.5W x 29.5H inches



P054 - FLOOR DISPLAY CASE CLEAR **FINISH WITH LED LIGHTS** 

40.5L x 14.5W x 69H inches



P056 - FLOOR DISPLAY CASE **CLEAR FINISH** 40.5L x 14.5W x 69H inches



P094 - TABLE TOP DISPLAY CASE CLASSIC BROWN 40L x 13.75W x 39.25H inches



P096 - DISPLAY CASE FOR CRUISE LINER MIDSIZE CLASSIC BROWN 38.5L x 9.5W x 16H inches



**P006 - DISPLAY CASE FOR** MIDSIZE TALL SHIP 34L x 13W x 31.5H inches

P075 - DISPLAY CASE



P086 - FLOOR DISPLAY CASE-**CLASSIC LIGHT BROWN** 40.5L x 14.5W x 68H inches





P095 - DISPLAY CASE FOR MIDSIZE TALL SHIP CLASSIC BROWN 34L x 13W x 31.5H inches

